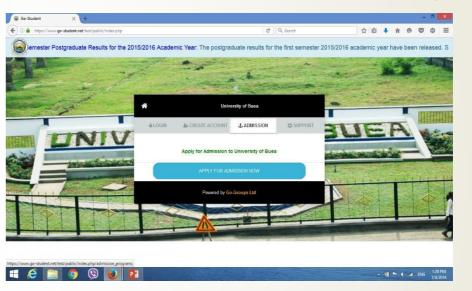
How to Apply for Undergraduate Admission via GoStudent

Steps in Application for Admission

- Create an account (sign in if you already own an account for that academic year).
- Get the online admission form.
- Enter personal information.
- Provide other information.
- ❖ Select your degree choice(s) or programme(s) (1st, 2nd, and 3rd).
- Enter your qualifications.
- Submit Form (Can be updated).
- * Download Form.

Create an Account (sign in if you already own an account for that academic year)

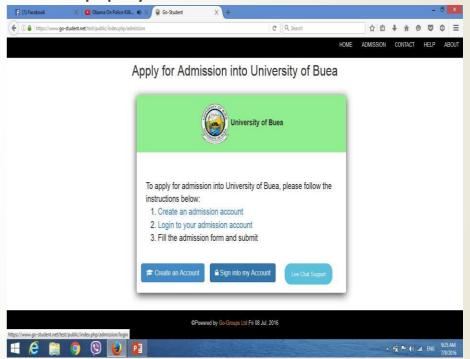
- After choosing the admission tab from your institution's Go-Student landing page.
- Click "Apply for Admission now" button.



Create an Account (sign in if you already own an account for that academic year)

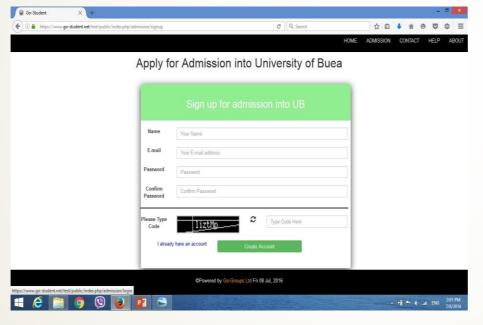
C Q Search ☆自↓↑●♥♥□ (https://www.go-student.net/test/public/index.php/admission_programs HOME ADMISSION CONTACT HELP ABOUT 1. The GCE O/L, with passes in five approved subjects including English Language prior to sitting the GCE A/L 2. One of the following requirements in the GCE A/L: o Two GCE/AL passes at the same sitting. o The BAC in the series appropriate to the intended field for specialization. · Candidates with other qualifications considered by Senate as the equivalent of these qualifications, 4. Students whose language of instruction was not English, will be required to pass a prescribed English Language test, unless they have successfully completed the Special Intensive English Language Course. CLICK HERE TO APPLY NOW ● Programs Currently Available for Admission Program is available for admission Program is not available for admission · Advanced School of Translators and Interpreters - ASTI o General Studies and Promotion of Bilingualism - GS/PB 1. **OCERTIFICATE IN CONFERENCE INTERPRETATION** o Interpretation - INT 1. M.A. IN INTERPRETATION ©Powered by Go-Groups Ltd Fri 08 Jul, 2016 1 P () and ENG 121

After clicking on "Click Here To Apply" button

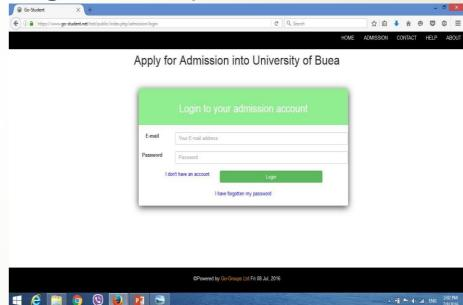


Create an Account (Sign in if you already own an account for that academic year)

Create an Account

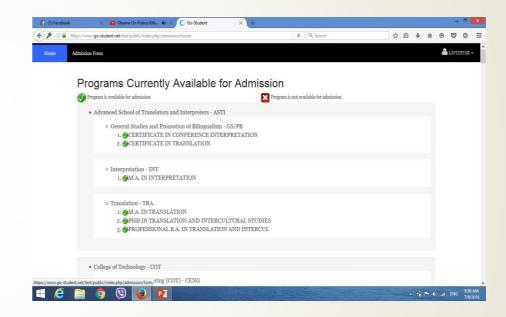


Sign into my Account



Get Online Admission Form

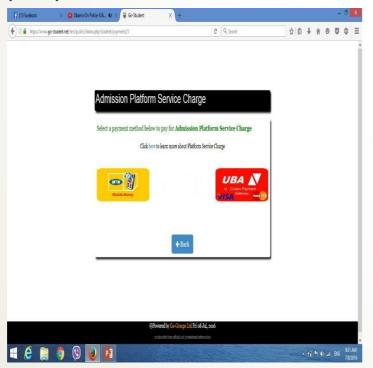
 Choose the admission tab, found on the left side of the tabs bar.



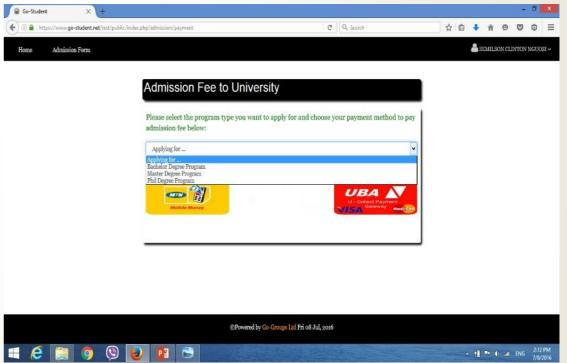
Get Online Admission Form

Platform charge

payment

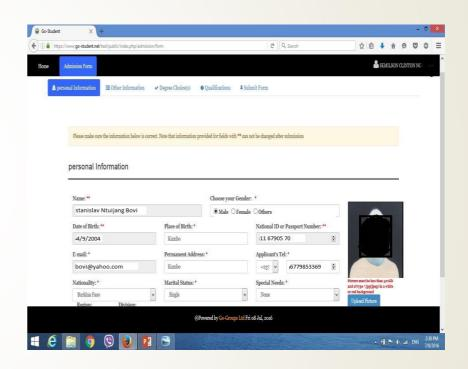


UB Admission fee payment.



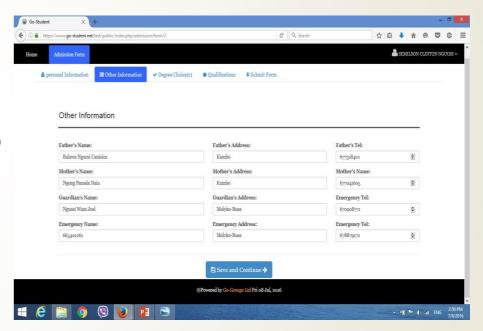
Enter Personal information

- Once all payments are completed, you are provided with the form.
- Under the Personal information tab, Enter the required information.
- Remember to read the warning concerning fields with **.
- Save the information and continue to the next part of the form.



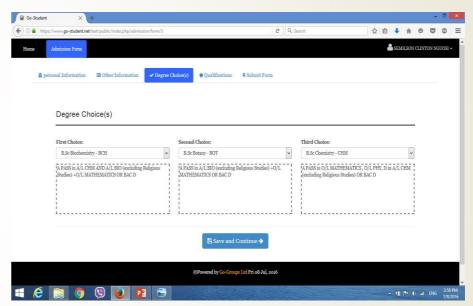
Provide Other Information

- Provide more information about yourself by filling the part of the form titled Other Information.
- Click "Save and continue" button to move to the next part of the form.



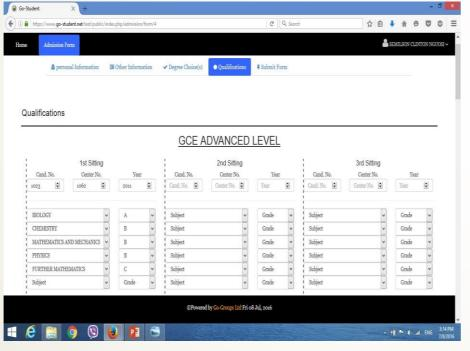
Select Degree Choice(s) or Programme(s)

- Select the programme(s) you are applying to study at the university.
- The University of Buea allows you to select your first, second and third preferred degree choices. Upon selection, each program will display its required qualifications.
- Save your choices and continue

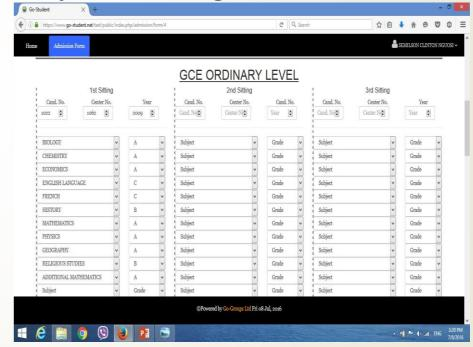


Enter Qualifications

For GCE, enter each passed subject and its grade.

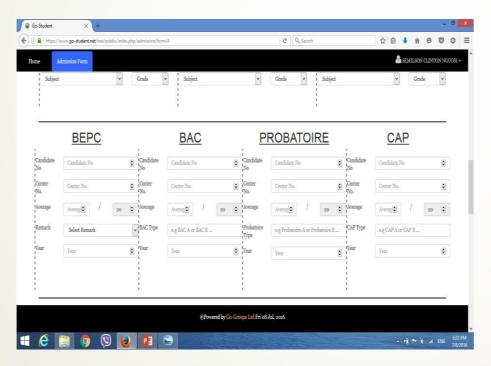


For GCE, enter each passed subject and its grade.

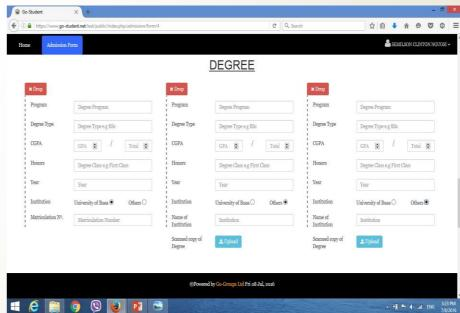


Enter Qualifications

BEPC, BAC, PROBATOIRE and CAP



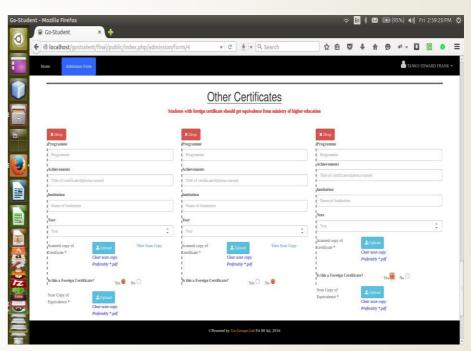
If your degree was not acquired from UB, ensure to upload a scanned copy of the degree.



Enter Qualifications

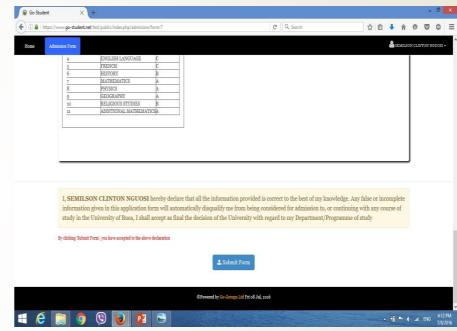
- If you posses any certificate(s) other than those asked above, fill this part of the form and also Remember to upload a clear scanned copy of the certificate.
- If the certificate(s) were acquired out of Cameroon, make sure you upload the scanned copy of the equivalence of the said certificate(s) as provided by Cameroon's ministry of higher education along with the scanned copy of the original certificate(s).

Don't forget to save before continuing



Submit Form (Can be updated)

- Once all necessary information has been saved, you can now submit your form to the University of Buea admission office by clicking the "Submit Form" button located at the bottom end of the window.
- You will be provided with a view of the form to be submitted.



Note: Fields with ** can not be updated after form submission

Download Form

- After the first submission of your application form, an sms is sent to your provided telephone number by the university of buea to confirm that your application form has been received.
- You can also download the submitted application form by clicking "Download form" button.

